

July 17th, 2024

Mr. Kyle Graff

SWRCB Division of Drinking Water-Monterey District

1 Lower Ragsdale Ave, Building 1, Suite120

Monterey, CA 93940

2023 Consumer Confidence Report for the San Lorenzo Valley Water District-Felton (System# 4410002)

Mr. Graff,

The San Lorenzo Valley Water District has completed the distribution of the 2023 Consumer Confidence Report as of June 24th, 2024. Please see the following attachments that certify the methods of delivery:

- 1. Certification Form for the SLVWD-Felton system. With a description of delivery methods.
- 2. 2023 CCR of the SLVWD-Felton system.
- 3. A copy of the dedicated CCR notification email sent to electronic billing customers
- 4. A copy of the CCR notification bill insert, mailed to paper billing customers.
- 5. A copy of the June 2024 electronic news letter announcing the availability of the CCR. This June 2024 electronic news letter was also sent out to the media as well, to serve as the announcement of the availability of the CCR.

Please contact me if you have any comments or questions at (831) 216-9019.

Sincerely,

Jesse Guiver

Water Quality and Treatment Manager

Consumer Confidence Report Certification Form (To be submitted with a copy of the CCR)

Water System Name:	SLVWD-Felton				
Water System Number:	4410002				
The water system named was distributed on notices of availability have contained in the report is previously submitted to the Water (DDW).	6/24/2024_ e been given). Fu s correct and co	urther, the sys	to customers tem certifies th the complianc	(and appoinat the info e monitorin	ropriate rmation ng data
Certified by:					
Name: Jesse Guiver		Title: Water Manager	Quality and T	reatment	
Signature:		Date:7/17/20	024		
Phone number: (831) 2	16-9019				
page by checking all item CCR was distributed other direct delivery CCR was distributed for Electronic Delive electronic delivery m Good faith efforts included the followi	d by mail or other methods used). d using electronic ry of the Consumethods must commerce used to rea	direct delivery delivery metler er Confidence	y methods (att hods describe Report (wate ond page).	d in the Guerns	uidance utilizing
	ne CCR vwd.com/home/fil	at the	following	URL:	www.
_	CR to postal patr		<u> </u>	(attach zip	codes
Advertising the release)	e availability of th	ne CCR in ne	ws media (atta	ach copy c	of press
<u>—</u>	the CCR in a loc published notice		J	`	
	R in public place	s (attach a list	of locations)		

 ☑ Publication of the CCR in the electronic city newsletter or electronewsletter or listserv (attach a copy of the article or notice) ☑ Electronic announcement of CCR availability via social media list of social media outlets utilized) ☐ Other (attach a list of other methods used) ☐ For systems serving at least 100,000 persons: Posted CCR on a publinternet site at the following URL: www		Delivery of multiple copies of CCR to single-billed addresses serving several
 ☑ Publication of the CCR in the electronic city newsletter or electronewsletter or listserv (attach a copy of the article or notice) ☑ Electronic announcement of CCR availability via social media list of social media outlets utilized) ☐ Other (attach a list of other methods used) ☐ For systems serving at least 100,000 persons: Posted CCR on a publinternet site at the following URL: www		persons, such as apartments, businesses, and schools
newsletter or listserv (attach a copy of the article or notice) Electronic announcement of CCR availability via social media list of social media outlets utilized) Other (attach a list of other methods used) For systems serving at least 100,000 persons: Posted CCR on a publinternet site at the following URL: www. For privately-owned utilities: Delivered the CCR to the California Commission Consumer Confidence Report Electronic Delivery Certification where appropriate. Water systems utilizing electronic distribution methods for CCR delivery this page by checking all items that apply and fill-in where appropriate. Water system mailed a notification that the CCR is available and pruRL to the CCR on a publicly available website where it can be via copy of the mailed CCR notification). URL: https://www.slvwd.com/hcccr-slvwd Water system emailed a notification that the CCR is available and pruRL to the CCR on a publicly available site on the Internet where it		Delivery to community organizations (attach a list of organizations)
Electronic announcement of CCR availability via social media list of social media outlets utilized) Other (attach a list of other methods used) For systems serving at least 100,000 persons: Posted CCR on a publinternet site at the following URL: www	\geq	Publication of the CCR in the electronic city newsletter or electronic community
list of social media outlets utilized) Other (attach a list of other methods used) For systems serving at least 100,000 persons: Posted CCR on a public internet site at the following URL: www		newsletter or listserv (attach a copy of the article or notice)
 □ Other (attach a list of other methods used) □ For systems serving at least 100,000 persons: Posted CCR on a publinternet site at the following URL: www □ For privately-owned utilities: Delivered the CCR to the California Commission Consumer Confidence Report Electronic Delivery Certification was utilizing electronic distribution methods for CCR delivery this page by checking all items that apply and fill-in where appropriate. □ Water system mailed a notification that the CCR is available and proposed upon the CCR on a publicly available website where it can be viscopy of the mailed CCR notification). URL: https://www.slvwd.com/hcccr-slvwd □ Water system emailed a notification that the CCR is available and proposed upon the CCR on a publicly available site on the Internet where it 	\geq	Electronic announcement of CCR availability via social media outlets (attach
 For systems serving at least 100,000 persons: Posted CCR on a publinternet site at the following URL: www		list of social media outlets utilized)
internet site at the following URL: www		Other (attach a list of other methods used)
 □ For privately-owned utilities: Delivered the CCR to the California Commission Consumer Confidence Report Electronic Delivery Certility Water systems utilizing electronic distribution methods for CCR delivery this page by checking all items that apply and fill-in where appropriate. □ Water system mailed a notification that the CCR is available and proposed URL to the CCR on a publicly available website where it can be viscopy of the mailed CCR notification). URL: https://www.slvwd.com/hcccr-slvwd □ Water system emailed a notification that the CCR is available and proposed upon the URL to the CCR on a publicly available site on the Internet where it] Fo	r systems serving at least 100,000 persons: Posted CCR on a publicly-accessible
Consumer Confidence Report Electronic Delivery Certic Water systems utilizing electronic distribution methods for CCR delivery this page by checking all items that apply and fill-in where appropriate. Water system mailed a notification that the CCR is available and pruch URL to the CCR on a publicly available website where it can be viscopy of the mailed CCR notification). URL: https://www.slvwd.com/hcccr-slvwd Water system emailed a notification that the CCR is available and pruch to the CCR on a publicly available site on the Internet where it	inte	ernet site at the following URL: www
Consumer Confidence Report Electronic Delivery Certification was systems utilizing electronic distribution methods for CCR delivery this page by checking all items that apply and fill-in where appropriate. Water system mailed a notification that the CCR is available and proposed URL to the CCR on a publicly available website where it can be viously of the mailed CCR notification). URL: https://www.slvwd.com/hcccr-slvwd Water system emailed a notification that the CCR is available and proposed urgs.	Fo	r privately-owned utilities: Delivered the CCR to the California Public Utilities
Water systems utilizing electronic distribution methods for CCR delivery this page by checking all items that apply and fill-in where appropriate. □ Water system mailed a notification that the CCR is available and pruRL to the CCR on a publicly available website where it can be viecopy of the mailed CCR notification). URL: https://www.slvwd.com/hcccr-slvwd □ Water system emailed a notification that the CCR is available and pruRL to the CCR on a publicly available site on the Internet where it	C	ommission
Water systems utilizing electronic distribution methods for CCR delivery this page by checking all items that apply and fill-in where appropriate. □ Water system mailed a notification that the CCR is available and pruRL to the CCR on a publicly available website where it can be viecopy of the mailed CCR notification). URL: https://www.slvwd.com/hcccr-slvwd □ Water system emailed a notification that the CCR is available and pruRL to the CCR on a publicly available site on the Internet where it		
Water systems utilizing electronic distribution methods for CCR delivery this page by checking all items that apply and fill-in where appropriate. □ Water system mailed a notification that the CCR is available and pruRL to the CCR on a publicly available website where it can be viecopy of the mailed CCR notification). URL: https://www.slvwd.com/hcccr-slvwd □ Water system emailed a notification that the CCR is available and pruRL to the CCR on a publicly available site on the Internet where it		
 this page by checking all items that apply and fill-in where appropriate. Water system mailed a notification that the CCR is available and pr URL to the CCR on a publicly available website where it can be vie copy of the mailed CCR notification). URL: https://www.slvwd.com/hcccr-slvwd Water system emailed a notification that the CCR is available and pr URL to the CCR on a publicly available site on the Internet where it 	Co	onsumer Confidence Report Electronic Delivery Certification
 this page by checking all items that apply and fill-in where appropriate. Water system mailed a notification that the CCR is available and pr URL to the CCR on a publicly available website where it can be vie copy of the mailed CCR notification). URL: https://www.slvwd.com/hcccr-slvwd Water system emailed a notification that the CCR is available and pr URL to the CCR on a publicly available site on the Internet where it 	Vater s	systems utilizing electronic distribution methods for CCR delivery must complete
 ✓ Water system mailed a notification that the CCR is available and pr URL to the CCR on a publicly available website where it can be vie copy of the mailed CCR notification). URL: https://www.slvwd.com/hcccr-slvwd ✓ Water system emailed a notification that the CCR is available and pr URL to the CCR on a publicly available site on the Internet where it 		
URL to the CCR on a publicly available website where it can be viecopy of the mailed CCR notification). URL: https://www.slvwd.com/hcccr-slvwd Water system emailed a notification that the CCR is available and pruRL to the CCR on a publicly available site on the Internet where it	, 0	, , ,
copy of the mailed CCR notification). URL: https://www.slvwd.com/hcccr-slvwd Water system emailed a notification that the CCR is available and pruning URL to the CCR on a publicly available site on the Internet where it	Wa	ater system mailed a notification that the CCR is available and provides a direct
 <u>ccr-slvwd</u> Water system emailed a notification that the CCR is available and pr URL to the CCR on a publicly available site on the Internet where it 	UR	RL to the CCR on a publicly available website where it can be viewed (attach a
Water system emailed a notification that the CCR is available and pr URL to the CCR on a publicly available site on the Internet where it	cor	by of the mailed CCR notification). URL: https://www.slvwd.com/home/files/2023-
URL to the CCR on a publicly available site on the Internet where it	ccr	<u>-slvwd</u>
• •	Wa	ater system emailed a notification that the CCR is available and provides a direct
,	UR	RL to the CCR on a publicly available site on the Internet where it can be viewed
(attach a copy of the emailed CCR notifica	(at	tach a copy of the emailed CCR notification). URL:
https://www.slvwd.com/home/files/2023-ccr-slvwd	<u>htt</u>	ps://www.slvwd.com/home/files/2023-ccr-slvwd
☐ Water system emailed the CCR as an electronic file email attachmer] Wa	ater system emailed the CCR as an electronic file email attachment.
Water eveters essailed the CCD text and tables incerted or embedde] Wa	ater system emailed the CCR text and tables inserted or embedded into the body
water system emailed the CCR text and tables inserted or embedde		, ,
of an email, not as an attachment (attach a copy of the emailed CCR	of a	•
of an email, not as an attachment (attach a copy of the emailed CCR	_	•

Provide a brief description of the water system's electronic delivery procedures and include how the water system ensures delivery to customers unable to receive electronic delivery.

For customers that receive electronic bills, a dedicated CCR notification email was sent with the subject line: "SLVWD 2023 Consumer Confidence Report." This email was sent to all electronic billing customers on June 24, 2024. The body of this dedicated CCR email notification contained a direct URL to the CCR (one CCR which included the SLVWD system and SLVWD- Felton system).


For customer CCR notification emails that failed to deliver, a paper CCR notice was mailed to the corresponding service address of the customer.

For customers that receive paper bills, a paper CCR notification was mailed as an insert along with the June 2024 bill. The paper CCR notification was mailed along with the June 2024 bill to customers who received their bill on June 5th and June 24th, 2024. The paper CCR notification contained a direct URL to the CCR.

"Good faith" efforts were used to reach non-bill paying consumers. Those efforts included the following methods: Electronic announcement of CCR availability via social media outlets (attach list of social media outlets utilized)

- -Posted on SLVWD Facebook page
- -Posted on SLVWD Instagram page
- -Posted on SLVWD Twitter page

This form is provided as a convenience and may be used to meet the certification requirement of section 64483(c) of the California Code of Regulations.



Consumer Confidence Report 2023

www.slvwd.com

Este informe contiene información muy importante sobre su agua para beber. Favor de comunicarse San Lorenzo Valley Water District a 13060 Hwy 9, Boulder Creek CA 95006, (831)338-2153 para asistirlo en español.

What is this report?

This annual Consumer Confidence Report (CCR) includes information on sources of water distributed by the San Lorenzo Valley Water District (SLVWD) and includes a summary of the water quality tested in 2023. This report is intended to inform customers of the SLVWD about their drinking water quality. In an effort to provide this report to everyone, the District encourages landlords to provide a copy of this report to their tenants.

The SLVWD safeguards its water supplies and provides surface water treatment to ensure that customers receive the highest quality drinking water possible. In 2023, as in the years past, the SLVWD is pleased to report that our water provided to our customers met or surpassed all State of California and U.S. Environmental Protection Agency drinking water health standards.

The SLVWD's mission is to provide our customers and all future generations with reliable, safe and high quality water at an equitable price; to create and maintain outstanding customer service; to manage and protect the environmental health of the aquifers and watersheds; and to ensure the fiscal vitality of the SLVWD.






Where does our water come from?

The SLVWD provides water to two separate drinking water systems: the SLVWD and the San Lorenzo Valley Water District-Felton. Each of these two drinking water systems have their own separate source of drinking water supply. The SLVWD and Felton systems have an interconnection, which allows for the transfer of water between the two systems on an emergency basis. In 2023, the SLVWD system received approximately 84 million gallons of water from the Felton system, or approximately 16% of its total supply; while the Felton system received approximately 17 million gallons of water from the SLVWD system, or approximately 9% of water provided to the Felton system.

San Lorenzo Valley Water District System:



The SLVWD system service area includes the communities of: Boulder Creek, north of Boulder Creek, Brookdale, Ben Lomond, Quail Hollow, Glen Arbor, Zayante, Lompico and the Scotts Valley areas of Hidden Glenn, Lockewood Lane, Pasatiempo Pines, Whispering Pines, Manana Woods and both Spring Lakes and Vista Del Lago Mobile Home Parks.

produce water that has a higher mineral content, primarily iron, manganese and carbonate hardness. These minerals do not pose a health hazard when consumed, but affect the aesthetic qualities of wate such as taste, odor and color. Dissolved gases preser in the Olympia wells may also affect the taste and odor of the water. Customers in the Hihn Road and

Water Supply for the SLVWD system primarily utilizes surface water during the months of November to May. During periods of high stream flow, surface water can provide up to 100% of the drinking water in the SLVWD system. These surface sources are diverted from streams that are located in remote areas high within the District's protected watershed, away from human contamination. These streams come from granite formations with very low mineral content. This results in very soft, pleasant tasting water. These streams undergo filtration at one of the District's conventional surface water treatment plants.

To supplement supply during periods of low stream flow, the SLVWD blends surface water with groundwater from three separate wellfields: The Quail Hollow wellfield, the Olympia wellfield and the Pasatiempo wellfield.

The Quail Hollow wellfield is located in the Ben Lomond area. The two Quail Hollow wells produce water that is soft and is similar in quality to the surface water sources. The Olympia wellfield is located in the Zayante area. The two Olympia production wells

produce water that has a higher mineral content, These minerals do not pose a health hazard when consumed, but affect the aesthetic qualities of water, such as taste, odor and color. Dissolved gases present in the Olympia wells may also affect the taste and odor of the water. Customers in the Hihn Road and Zayante area may experience periods of discolored water caused by precipitation of dissolved iron and manganese. The SLVWD adds polyphosphate to the Olympia well water to slow down the precipitation process; however, this is not completely effective and some deposition of iron and manganese can occur on the water mains. During periods of higher flow, these deposits of iron and manganese can become dislodged, which will result in discolored water. If discolored water is observed at your faucets cold water tap, the water is safe to use; however you may want to avoid washing laundry as staining may occur. If you experience prolonged periods of discolored water in all of your indoor cold water taps, please contact customer service at (831) 338-2153.

The Pasatiempo wellfield is located off of Graham Hill Rd in Scotts Valley and primarily serves the Scotts Valley and Manana Woods neighborhoods. The three Pasatiempo wells produce water that is soft and similar in quality to the surface water sources.

San Lorenzo Valley

Water DistrictFelton System:

The SLVWD-Felton system service area includes the town of Felton, Highway 9 south to Big Trees, San Lorenzo Avenue, Felton Empire Grade, Felton Grove and El Solyo Heights. Customers in the SLVWD-Felton system are supplied water from Bennett Springs, Bull Springs and Fall Creek. Drinking water treatment for these sources is provided at a conventional surface water treatment plant. These surface water sources have a moderate amount of dissolved minerals, primarily carbonate hardness. Customers off of Felton Empire Road, Featherston Way and Jenny Way receive chlorinated water direct from Bennett Springs.

Source Water Assessments and Protections



A Source Water Assessment lists possible contaminating activities and the susceptibility of identified contamination threats that might affect the quality of our drinking water supplies. Copies of Source Water Assessments for each water source are available at the District Office. In 2023, the SLVWD completed a sanitary survey update to the San Lorenzo River Watershed.

Factors contributing to the potential vulnerability of the surface water sources of the SLVWD include: managed forests, septic systems, recreational activities, and government or institutional facilities. Factors contributing to the potential vulnerability of the groundwater sources of the SLVWD include: the high percolation capacity of the Santa Margarita Sandstone Aquifer, residential septic tank systems, unused production wells and equestrian activities.

Many common household products are hazardous if carelessly handled or stored. Chemicals poured on the ground, down the drain, or the toilet can pollute our drinking water. Of particular concern are volatile organic chemicals (or, VOCs) and synthetic organic chemicals (or, SOCs). VOCs are chemicals commonly found in paints, solvents, degreasers and automotive products. SOCs are found in herbicides and pesticides. These products should be disposed of in a proper and responsible manner. The County of Santa Cruz receives household hazardous waste at the Ben Lomond Transfer Station. The SLVWD strongly encourages consumers to make use of this convenient program. For more information on disposal and receiving times, you may call the County at (831)454-2022, or go online (dpw.co.santa-cruz. ca.us/Home/RecyclingTrash.aspx).

Why are there contaminants in drinking water?



Drinking water, including bottled water, may reasonably be expected to contain at least small amounts of some contaminants. The presence of contaminants does not necessarily indicate that water poses a health risk. More information about contaminants and potential health effects can be obtained by calling the U.S. EPA's Safe Drinking Water Hotline (800)426-4791.

The sources of drinking water (both tap water and bottled water) include rivers, lakes, streams, ponds, reservoirs, springs and wells. As water travels over the surface of the land or through the ground, it dissolves naturally-occurring minerals and, in some cases, radioactive material, and can pick up substances resulting from the presence of animals or from human activity.

Contaminants that may be present in source water include:

- Microbial contaminants, such as viruses and bacteria that may come from sewage treatment plants, septic systems, agricultural livestock operations and wildlife.
- Inorganic contaminants, such as salts and metals, that can be naturally-occurring or result from urban storm water runoff, industrial or domestic wastewater discharges, oil and gas production, mining, or farming.
- Pesticides and herbicides, that may come from a variety of sources such as agriculture, urban storm water runoff, and residential uses.
- Organic chemical contaminants, including synthetic and volatile organic chemicals that


are byproducts of industrial processes and petroleum production, and can also come from gas stations, urban storm water runoff, agricultural application, and septic systems.

Radioactive contaminants that can be naturallyoccurring or be the result of oil and gas production and mining activities.

In order to ensure that tap water is safe to drink, the U.S. Environmental Protection Agency (EPA) and the California State Water Resources Control Board (State Board) prescribe regulations that limit the amount of certain contaminants in water provided by public water systems. State Board regulations also establish limits for contaminants in bottled water that provide the same protection for public health.

Some people may be more vulnerable to contaminants in drinking water than the general population. Immuno-compromised persons with cancer undergoing chemotherapy, persons who have undergone organ transplants, people with HIV/AIDS or other immune system disorders, some elderly and infants can be particularly at risk from infections. These people should seek advice about drinking water from their health care providers. U.S EPA/Centers for Disease Control (CDC) guidelines on appropriate means to lessen the risk of infection by Cryptosporidium and other microbial contaminants are available from the Safe Drinking Water Hotline (800) 426-4791.

Cryptosporidium is a microbial pathogen found in surface water throughout the U.S. Although filtration removes Cryptosporidium, the most commonly-used filtration methods cannot guarantee 100% removal. The SLVWD's 2017-2018



monitoring indicates the presence of these organisms in our surface water for the SLVWD system. Current test methods do not allow us to determine if the organisms are dead or if they are capable of causing disease. Ingestion of Cryptosporidium may cause cryptosporidiosis, and abdominal infection. Symptoms of infection include nausea, diarrhea, and abdominal cramps. Most healthy individuals can overcome the disease within a few weeks. However, immunocompromised people, infants and small children, and the elderly are at greater risk of developing life threatening illness. Immuno-compromised individuals should consult with their doctor regarding appropriate precautions to take to avoid infection. Cryptosporidium must be ingested to cause disease, and it may be spread through means other than drinking water.

Lead in Drinking Water

If present, elevated levels of lead can cause serious health problems, especially for pregnant women and young children. Lead in drinking water is primarily from materials and components associated with service lines and home plumbing. The SLVWD is responsible for providing high quality drinking water but cannot control the variety of materials used in plumbing components. When your water has been sitting for several hours, you can minimize the potential for lead exposure by flushing your tap for 30 seconds to 2 minutes before using water for drinking or cooking. If you are concerned about lead in your water, you may wish to have your water tested. Information on lead in drinking water, testing methods, and steps you can take to minimize exposure is available from the Safe Drinking Water Hotline or on the EPA website (www.epa.gov/lead).

The SLVWD monitors for lead and copper at the water services of multiple customers throughout the service area on a regular basis in accordance with the U.S. EPA's Lead and Copper Rule regulations. The rule requires public water systems to sample at customers' homes that meet specific criteria where elevated levels of lead and copper are more likely to be found. Since 1993 samples have shown levels of lead and copper in service areas of the SLVWD to be well below the action levels set by the U.S. EPA. See the enclosed water quality table for test results from the latest round of sampling.

Water Quality Data Tables

Each water quality data table lists drinking water contaminants that were detected in 2023 for each respective water system. The presence of contaminants in the water does not necessarily indicate that the water poses a health risk. The State allows the SLVWD to monitor for some contaminants less than once per year because the concentrations of these contaminants do not change frequently.

To better interpret the water quality data tables, please see the following definitions and notes:

DEFINITIONS:

MCL (Maximum Contaminant Level): The highest level of a contaminant that is allowed in drinking water. Primary MCLs are set as close to the PHGs (or MCLGs) as is economically and technologically feasible. Secondary MCLs are set to protect the odor, taste and appearance of drinking water.

Primary Drinking Water Standard (PDWS):

MCLs, MRDLs and treatment techniques (TTs) for contaminants that affect health, along with their monitoring and reporting requirements.

Secondary Drinking Water Standard (SDWS): MCLs for contaminants that may adversely affect the taste, odor or appearance of drinking water. These are aesthetic considerations that are not considered as health concerns.

MCLG (Maximum Contaminant Level Goal): The level of a contaminant in drinking water below which there is no known or expected risk to health. MCLGs are set by the U.S. Environmental Protection Agency.

PHG (Public Health Goal): The level of a contaminant in drinking water below which there is no known or expected risk to health. PHGs are set by the California Environmental Protection Agency.

MRDL (Maximum Residual Disinfectant Level): The highest level of a disinfectant allowed in drinking water. There is now convincing evidence that addition of a disinfectant is necessary for control of microbial contaminants.

MRDLG (Maximum Residual Disinfectant Level Goal):

The level of a drinking water disinfectant below which there is no known or expected risk to health. MRDLGs do not reflect the benefits of the use of disinfectants to control microbial contaminants.

Regulatory Action Level (AL): The concentration of a contaminant which, if exceeded, triggers treatment or other requirements that a water system must follow.

Treatment Technique (TT): A required process intended to reduce the level of a contaminant in drinking water.

Notification Level (NL): Notification levels are non-regulatory, health-based advisory levels established for contaminants in drinking water for which maximum contaminant levels have not been established.

Notification levels are established as precautionary measures for contaminants that may be considered candidates for establishment of maximum contaminant levels, but have not yet undergone or completed the regulatory standard setting process prescribed for the development of maximum contaminant levels and are not drinking water standards.

N/A: Not Applicable

UNITS:

ppm: Parts per million, or milligrams per liter. The time equivalent to 1 ppm is one second in 11.5 days.

ppb: Parts per billion, or micrograms per liter. The time equivalent to 1 ppb is one second in nearly 32 years.

ppt: Parts per trillion, or nanograms per liter. The time equivalent to 1 ppt is one second in nearly 32,000 years.

NTU: Nephlometric Turbidity Units. Turbidity is a measure of the cloudiness of water and is a good indicator of the effectiveness of the treatment filtration system.

pCi/L: Picocuries per liter (a measurement of radioactivity).

SLVWD System Water Quality Testing Results

Service area includes: Boulder Creek, Brookdale, Ben Lomond, Lompico, Zayante and the Scotts Valley areas of Lockewood Lane, Whispering Pines, Hidden Glenn and Manana Woods.

	Contaminants Regulated by a Primary Drinking Water Standard:											
	PHG or MCLG	MCL	Average	Range of Detection/ Highest Measurement	Sample Date	Typical Sources of Contamination						
Arsenic (ppb)²	0.6	10	<2.0	<2.0-5.1	2023	Erosion of natural deposits.						
Nitrate as Nitrogen (ppm)	10	10	0.7	<0.4-2.5	2023	Runoff/leaching from natural deposits.						
Turbidity (NTU)	N/A	TT=95% of samples ≤ 0.2 NTU	≤0.2 in 100% of samples	0.13	2023	Soil runoff.						

Contaminants Regulated by a Secondary Drinking Water Standard:										
	PHG or MCLG	Secondary MCL	Average	Range of Detection	Sample Date	Typical Sources of Contamination				
Chloride (ppm)	N/A	500	7.4	6.0-9.1	2023	Runoff/leaching from natural deposits.				
Sulfate (ppm)	N/A	500	45	2-320	2023	Runoff/leaching from natural deposits.				
Total Dissolved Solids (ppm)	N/A	1000	206	76-730	2023	Runoff/leaching from natural deposits.				
Iron (ppb) 1	N/A	300	<100	<100-740	2023	Runoff/leaching from natural deposits.				
Manganese (ppb) ¹	N/A	50	28	<20-160	2023	Leaching from natural deposits.				

Disinfection Residual and Disinfection By-Products:										
PHG or [MRDLG	1	MCL or [MRDL]	Averag	ge Range of Detection	Sample Dat	e Typical Sources of Contamination				
[4]		[4]	1	0.25-1.77	2023	Drinking water disinfectant added for treatment.				
N/A		80	25	4.4-51	2023	By-product of drinking water disinfection.				
N/A		60	17	<1.0-31	2023	By-product of drinking water disinfection.				
		Le	ead and	Copper Monito	oring:					
PHG	AL			90th Percentile Level Detected	Sample Date	Typical Sources of Contamination				
0.2	15	Sam	ples	<5.0	2023	Internal corrosion of household water plumbing systems; discharges from industrial manufacturers; erosion of natural deposits.				
0.3	1.3	Sam	ples	0.08		Internal corrosion of household water plumbing systems; erosion of natural deposits; leaching from wood preservatives.				
	[MRDLG] [4] N/A N/A PHG 0.2	PHG or [MRDLG] [4] N/A N/A PHG AL 0.2 15	PHG or [MRDLG] MCL or [MRDL] [4] [4] N/A 80 N/A 60 PHG AL Number Exceed 0.2 15 Sam Colle 0.3 1.3 Sam Sam	PHG or [MRDL] Average [MRDL] [4] [4] 1 N/A 80 25 N/A 60 17 Lead and PHG AL Number of Sites Exceeding AL 0.2 15 Samples Collected 0 of 44	PHG or [MRDLG] MCL or [MRDL] Average of Detection [4] [4] 1 0.25-1.77 N/A 80 25 4.4-51 N/A 60 17 <1.0-31	PHG or [MRDLG] MCL or [MRDL] Average Range of Detection Sample Date Date Date Date Date Date Date Dat				

Unregulated Contaminant Monitoring Rule 5 Monitoring Results:									
	NL	Average	Range of Detection	Sample Date					
Perfluorobutanesulfonic acid [PFBS] (ppt) ^{3,4}	500	<3.0	<3.0-5.4	2023					
Perfluorooctanesulfonic acid [PFOS] (ppt) ^{3,4}	6.5	<4.0	<3.0-3.5	2023					
Perfluorooctanoic acid [PFOA] (ppt) ^{3,4}	5.1	<4.0	<2.0-2.4	2023					
Perfluorohexanesulfonic acid [PFHxA] (ppt) ^{3,4}	3	<3.0	<2.0-2.3	2023					
Lithium ³	NA	<9.0	<9.0-32	2023					

Other Monitoring Results:										
	Average	Range of Detection	Sample Date	Typical Source of Contamination						
Hardness (ppm)	119	42-520	2023	Hardness is the sum of the major cations or positively charged ions, primarily calcium and magnesium. The cations are usually naturally occurring.						
Sodium (ppm)	12	8-20	2023	Sodium refers to the salt present in the water and is generally naturally occurring.						

SLVWD-Felton System Water Quality Testing Results

Service area includes the town of Felton, Felton Empire Grade, Felton Grove, San Lorenzo Avenue and El Solyo Heights.

Contaminants Regulated by a Primary Drinking Water Standard:									
	PHG or [MCLG]	MCL	Range of Detection	Highest Measurement	Sample Date	Typical Sources of Contamination			
Turbidity (NTU)	N/A	TT=95% of samples ≤ 0.2 NTU	≤0.2 in 100% of samples	0.12	2023	Soil runoff.			

Contaminants Regulated by a Secondary Drinking Water Standard:											
	PHG or [MCLG]	Secondary MCL	Average	Range of Detection	Sample Date	Typical Sources of Contamination					
Chloride (ppm)	N/A	500	7.5	7.5-7.6	2023	Runoff/leaching from natural deposits.					
Sulfate (ppm)	N/A	500	6.8	6.6-8.2	2023	Runoff/leaching from natural deposits.					
Total Dissolved Solids (ppm)	N/A	1000	169	140-320	2023	Runoff/leaching from natural deposits.					

Disinfection Residual and Disinfection By-Products:										
	PHG or [MRDLG]	MCL or [MRDL]	Average	Range of Detection	Sample Date	Typical Sources of Contamination				
Free Chlorine (ppm)	[4]	[4]	0.81	0.24-1.31	2023	Drinking water disinfectant added for treatment.				
Total Trihalomethanes (ppb)	N/A	80	21	9-38	2023	By-product of drinking water disinfection.				
Haloacetic Acids as HAA5 (ppb)	N/A	60	13	4-33	2023	By-product of drinking water disinfection.				



Lead and Copper Monitoring:											
	PHG	AL	Number of Sites Exceeding AL	90th Percentile Level Detected	Sample Date	Typical Sources of Contamination					
Lead (ppb)	0.2	15	0/21	<5.0	2023	Internal corrosion of household water plumbing systems; discharges from industrial manufacturers; erosion of natural deposits.					
Copper (ppm)	0.3	1.3	0/21	<0.50	2023	Internal corrosion of household water plumbing systems; erosion of natural deposits; leaching from wood preservatives.					

Other Monitoring Results:										
	Average	Range of Detection	Sample Date	Typical Source of Contamination						
Hardness (ppm)	116	96-220	2023	Hardness is the sum of the major cations or positively charged ions, primarily calcium and magnesium.						
Sodium (ppm)	8	6.8-8.4	2023	Runoff/leaching from natural deposits.						

NOTES

- Pasatiempo Wells and Olympia Wells have exceed the Secondary Maximum Contaminant Level (SMCL) for iron and manganese. The SLVWD adds polyphosphate to the Olympia Wells, which acts to keep iron and manganese in solution and help prevent problems associated with these minerals, such as colored water episodes and staining of laundry. Water produced from the Olympia Wells accounted for approximately 4% of water production for the SLVWD system in 2023. The Pasatiempo Wells accounted for approximately 15% of water production for the SLVWD system in 2023.
- The Pasatiempo Wells contain low levels of arsenic. While your drinking water meets the federal and state standard for arsenic, it does contain low levels of arsenic. The arsenic standard balances the current understanding of arsenic's possible health effects against the cost of removing arsenic from drinking water. The U.S. Environmental Protection Agency continues to research
- the health effects of low levels of arsenic, which is a mineral known to cause cancer in humans at high concentrations and is linked to other health effects such as skin damage and circulatory problems.
- 3. Unregulated contaminant monitoring helps the US EPA and the State Water Resources Control Board Division of Drinking Water to determine where certain contaminants occur and whether these contaminants need to be regulated. This section includes a summary of the Unregulated Contaminant Monitoring Rule 5 monitoring results in 2023.
- PFBS, PFOS, PFOA and PFHxA were detected only at the Quail 5A Well, which provided 9% of the water produced in the SLVWD system.



The SLVWD hopes this Consumer Confidence Report is of value to you. If you have any questions about your water quality or on interpreting the data of this report, please contact:

Jesse Guiver, Water Quality and Treatment Manager

13060 Hwy 9 Boulder Creek, CA 95006 Phone: (831)216-9019 Email: jguiver@slvwd.com

The Board of Directors of the SLVWD invite you to attend its meeting to express your views and opinions. Regularly scheduled Board meetings are on the 1st Thursday of every month. Meetings start at 5:30 PM. Please visit the SLVWD's calendar for meeting information:

www.slvwd.com/calendar.

From: Chelsea Sladwick

Sent: Wednesday, May 22, 2024 11:53 AM **To:** Jesse Guiver <jguiver@slvwd.com>

Subject: SLVWD 2023 Consumer Confidence Report



IMPORTANT WATER QUALITY INFORMATION

Consumer Confidence Report

The 2023 San Lorenzo Valley Water District Consumer Confidence Report is now available! Please go to our website or,

https://www.slvwd.com/home/files/2023-ccr-slvwd

To obtain a paper copy of the 2023 Consumer Confidence Report contact the San Lorenzo Valley Water District at (831) 338-2153.

This Notice contains instructions for you to obtain important information about your drinking water. Translate it, or speak with someone who understands it.

Este informe contiene información muy importante sobre su agua para beber. Favor de comunicarse San Lorenzo Valley Water District a 13060 Hwy 9, Boulder Creek CA 95006, (831) 338-2153 para asistirlo en español.

San Lorenzo Valley Water District operates two (2) independent water distribution systems. The two water systems are the SLVWD System and the SLVWD-Felton System. You can determine which system provides your water service by reviewing your individual Route No. located on your water bill.

Route Numbers 23-29 denotes the SLVWD-Felton System Route Numbers 11-22 and 30-97 denotes the SLVWD System

For example; Route 32 receives water service from the SLVWD System, while Route number 26 receives water service from the SLVWD-Felton System.

For additional information regarding water quality, please contact the San Lorenzo Valley Water District's, Water Quality and Treatment Manager, Jesse Guiver, at (831) 216-9019 or e-mail to iguiver@slvwd.com.



IMPORTANT WATER QUALITY INFORMATION

Consumer Confidence Report

The 2023 San Lorenzo Valley Water District Consumer Confidence Report is now available! Please go to our website or,

https://www.slvwd.com/home/files/2023-ccr-slvwd

To obtain a paper copy of the 2023 Consumer Confidence Report contact the San Lorenzo Valley Water District at (831) 338-2153.

This Notice contains instructions for you to obtain important information about your drinking water. Translate it, or speak with someone who understands it.

Este informe contiene información muy importante sobre su agua para beber. Favor de comunicarse San Lorenzo Valley Water District a 13060 Hwy 9, Boulder Creek CA 95006, (831) 338-2153 para asistirlo en español.

San Lorenzo Valley Water District operates two (2) independent water distribution systems. The two water systems are the SLVWD System and the SLVWD-Felton System. You can determine which system provides your water service by reviewing your individual Route No. located on your water bill.

Route Numbers 23-29 denotes the SLVWD-Felton System Route Numbers 11-22 and 30-97 denotes the SLVWD System

For example; Route 32 receives water service from the SLVWD System, while Route number 26 receives water service from the SLVWD-Felton System.

For additional information regarding water quality, please contact the San Lorenzo Valley Water District's, Water Quality and Treatment Manager, Jesse Guiver, at (831) 216-9019 or e-mail to iguiver@slvwd.com.



NEWS STREAMS

SLVWD MONTHLY BULLETIN



Annual Consumer Confidence Report on District water quality available

San Lorenzo Valley Water District's Consumer Confidence Report is out! The District met or surpassed all the state and federal health standards for water quality tested in 2023.

The report includes a water quality summary and aims to inform SLVWD's customers about their drinking water quality. Landlords are encouraged to provide a copy to their tenants in the interest of transparency. The District

safeguards its water supplies and provides surface water treatment to ensure that customers receive the highest quality drinking water possible.

Dive deep into the data by reading the report on the District's website.

Calendar

Upcoming meetings

- Wednesday, July 17 2 p.m. <u>Rescheduled Budget & Finance</u>
 <u>Committee Meeting</u>
- Tuesday, July 23- 2 p.m. <u>Rescheduled Engineering & Environmental</u>
 Committee Meeting
- Wednesday, July 17 3 p.m. <u>Canceled Administration Committee</u> <u>Meeting</u>
- Thursday, July 18 6:30 p.m. <u>Special Board of Directors Meeting Open</u>
 Session

All board meetings are offered online and in person at 12788 Highway 9 in Boulder Creek.

Access the District calendar









SLVWD 2023 Consumer Confidence Report

Copyright © 2020, San Lorenzo Valley Water District All rights reserved.

Our mailing address is: 13060 Hwy 9 Boulder Creek, CA 95006 (831) 338-2153

Want to change how you receive these emails? You can update your preferences or unsubscribe from this list.

This email was sent to << Email Address>>

why did I get this? unsubscribe from this list update subscription preferences

San Lorenzo Valley Water District · 13060 State Rte 9 · Boulder Creek, CA 95006 · USA