Key Water Quality Terms

Noted on the adjacent water quality table are definitions of key terms that refer to the standards and goals for water quality described below:

Public Health Goal (PHG): The level of a contaminant in drinking water below which there is no known or expected risk to health. The California Environmental Protection Agency sets the PHGs.

Maximum Contaminant Level Goal (MCLG): The level of a contaminant in drinking water below which there is no known or expected risk to health. The USEPA set the MCLGs.

Maximum Contaminant Level (MCL): The highest level of a contaminant that is allowed in drinking water. Primary MCLs are set as close to the PHGs or MCLGs as is economically and technologically feasible. Secondary MCLs are set to protect the odor, taste, and appearance of drinking water.

Maximum Residual Disinfectant Level (MRDL): The highest level of a disinfectant allowed in drinking water. There is convincing evidence that addition of a disinfectant is necessary for control of microbial contaminants.

Maximum Residual Disinfectant Level Goal (MRDLG): The level of a drinking water disinfectant below which there is no known or expected risk to health. MRDLGs do not reflect the benefits of the use of disinfectants to control microbial contaminants.

Primary Drinking Water Standard (PDWS): MCLs and MRDLs for contaminants that affect health along with their monitoring and reporting requirements, and water treatment requirements.

Treatment Technique (TT): A required process intended to reduce the level of a contaminant in drinking water.

Regulatory Action Level: The concentration of a contaminant which, if exceeded, triggers treatment or other requirements that a water system must follow.

Turbidity is a measure of the cloudiness of the water. We monitor it because it is a good indicator of water quality. High turbidity can hinder the effectiveness of disinfectants.

Cryptosporidium is a parasitic microbe found in most surface water. The SFPUC regularly tests for this water-borne pathogen and found it at very low levels in source water and treated water in 2014. However, current test methods approved by the USEPA do not distinguish between dead organisms and those capable of causing disease. Ingestion of Cryptosporidium may produce symptoms of nausea, abdominal cramps, diarrhea, and associated headaches. Cryptosporidium must be ingested to cause disease, and it may be spread through means other than drinking water.









Drinking Water Source Assessment

n March, 2003, a drinking water source assessment was completed. The assessment showed that five of Daly City's six municipal production wells assessed as being highly protected from potential pathways of contamination. Well #4's assessment showed it as being moderately protected. With the activation of the new Sullivan well in 2015, Well #4 has been designated as an emergency standby well. Daly City's municipal wells are considered most vulnerable to automotive repair activities. roadway contaminants, and railways. A copy of the complete assessment is available from the State Water Resources Control Board, Division of Drinking Water, 850 Marina Bay Parkway, Building P, 2nd Floor, Richmond, CA 94804. You may also obtain a summary of the assessment by contacting either State Board District Engineer Eric Lacy at (510) 620-3453, or Daly City's Water and Wastewater Resources Department at (650) 991-8200.

Fluoridation Program. Mandated by State law, water fluoridation is a widely accepted practice proven safe and effective for preventing and controlling tooth decay. The SFPUC

has fluoridated drinking water for more than 50 years. Since June 2004, Daly City fluoridates the blended well water supply throughout the entire community in keeping with the optimum level established by the SWRCB. Blended water, into your home, is optimally fluoridated at 0.7 mg/L. Average dosage for 2021 was



Special Health Needs. Drinking water, including bottled water, may reasonably be expected to contain at least small amounts of some contaminants. The presence of contaminants does not necessarily indicate that water poses a health risk. Some people may be more vulnerable to contaminants in drinking water than the general population. Immuno-compromised persons, such as those with cancer undergoing chemotherapy, persons who have undergone organ transplants, people with HIV/AIDS or other immune system disorders, some elderly people, and infants can be particularly at risk from infections. These people should seek



advice about drinking water from their health care providers. USEPA/ Centers for Disease Control guidelines on appropriate means to lessen the risk of infection Cryptosporidium

and other microbial contaminants are available from the Safe Drinking Water Hotline at 800-426-4791 or at www.epa.gov/safewater.

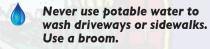
Severe drought conditions persist.



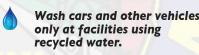
California is experiencing consecutive years of severe drought creating an extreme drought emergency in 2022. Daly City residents and businesses have practiced strong water conservation behavior for many years, and will need to maintain those positive practices as California experiences severe drought conditions in 2022. The State Water Resources Control Board continues to have local agencies report conservation standards and practices, and Daly City will continue to cooperate with that Board as we work together to deal with the drought. There were no individual mandated household targets for the period of this Report and any mandates during 2022 will be addressed in future reporting. Given the on-going drought conditions, we urge all Daly City residents, businesses, and organizations to join us

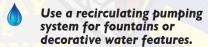


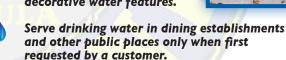
and do their part by following good conservation practices



including:







Follow common sense practices like these to do your share in conserving precious water resources.

Water Conservation

Free Water Conservation Devices and Assistance

To assist our customers in on-going conservation efforts, the **Department of Water and Wastewater Resources** offers a variety of free water saving devices, publications, and school programs for residents, commercial users, and students. For more information contact the **Department of** Water and Wastewater Resources at (650) 991-8200.

> For additional water conservation information, visit: www.dalycity.org

Your water quality is important.

If you have questions, or would like more information ...

Contacts for Your Questions

We are here to serve the Daly City community ... if you

- To report leaks, service problems, or other water quality issues, please immediately contact the **Department of** Water and Wastewater Resources at (650) 991-8200.
- For any questions regarding your water bill and/or to stop or start service, please contact **Utility Billing** at

If you have questions regarding this Water Quality Report, would like additional technical or other information, or have any other water related questions or concerns, please call the Daly City Water and Wastewater Resources Department (650) 991-8200 ... your question will be routed to the appropriate staff member for response.

If English is Not Your Primary Language

This report contains important information regarding your drinking water. Call the **Daly City Water and Wastewater** Resources Department (650) 991-8200 should you require assistance in Chinese, Spanish, or Tagalog.

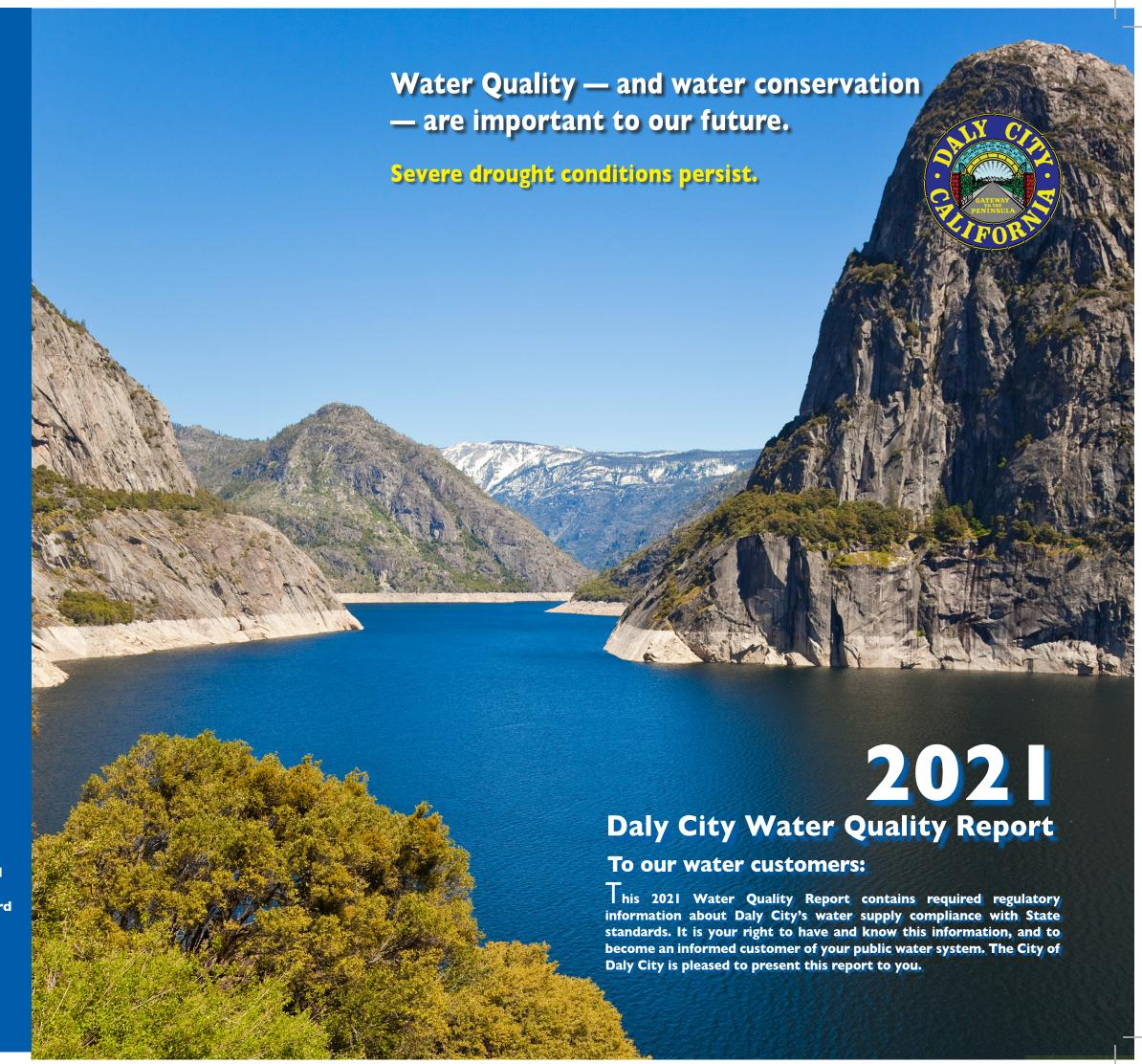
Este reporte contiene información muy importante de su salud y el agua que toma. Llame a Daly City Water and Wastewater Resources Department a (650) 991-8200 si necesita asistencia en Español.

此報告包括有關您的健康和食水的重要資料。如需華語協助 請來電大利市水務及廢水資源部,電話 (650) 991-8200

Ang ulat na ito ay naglalaman ng mahalagang impormasyon tungkol sa inyong kalusugan at sa inumin ninyong tubig. Mangyari po lamang na tawagan ang Daly City Water and Wastewater Resources Department sa numero (650) 991-8200 kung kinakailangan ninyo ng tulong o interpretasyon sa wikang Tagalog.



City of Daly City **Department of Water and Wastewater Resources** 153 Lake Merced Boulevard Daly City, CA 94015 (650) 991-8200



2021 Daly City Water Quality Report

Your drinking water undergoes a rigorous monitoring program. Daly City staff vigilantly safeguards its water supplies, and we are proud to report that your water once again meets or surpasses every drinking water requirement set by the State Water Resources Control Board (State Board), Division of Drinking Water and the United States Environmental Protection Agency (USEPA) drinking water health standards. This brochure is a snapshot of last year's water quality. Included are details about where your water comes from, what it contains, and how it compares to state standards. We are committed to providing you with this information because we strongly believe in keeping our customers fully informed.

Drinking Water Sources

he sources of drinking water (both tap and bottled water) include rivers, lakes, oceans, streams, ponds, reservoirs, springs, and wells. As water travels over the surface of the land or through the ground, it dissolves naturally occurring minerals and, in some cases, radioactive material, and can pick up substances resulting from the presence of animals or from human activity. Such substances are called contaminants. Drinking water, including bottled water, may reasonably be expected to contain at least small amounts of some contaminants. The presence of contaminants does not necessarily indicate that water poses a health risk. To ensure that tap water is safe to drink, the USEPA and the State Board prescribe regulations that limit the number of certain contaminants in water provided by public water systems. The State Board regulations also establish limits for contaminants in bottled water, limits that provide the same protection for public health. You can obtain additional information about contaminants and potential health effects by calling the USEPA's Safe Drinking Water Hotline: 800-426-4791.



The Daly City water system has two sources of water supply: Hetch Hetchy surface water from the San Francisco Public Utilities Commission (SFPUC), and groundwater produced by local Daly City wells. These two sources are blended. SFPUC supplies approximately 60 percent of Daly City's average daily demand. The remaining 40 percent of Daly City's water supply comes from local groundwater wells, from an average depth of 300 feet below ground from a large underground aquifer known as the Westside Basin. In 2021 Daly City's Drinking water supply came from a blend of SFPUC Surface water and three of Daly City's

Cover: Hetch Hetchy Reservoir showing the impact of drought.

five ground water wells.

The Westside Basin serves a large portion of the northern San Mateo Peninsula and extends north to Golden Gate Park in San Francisco. It is worth noting that, in many ways, groundwater is a better protected source than surface water due to its closed environment. Thanks to consistent good water quality test results, our local well water is only required to have injected disinfection chemicals (rather than more extensive treatment) prior to being pumped into the drinking water distribution system.



Impounded in Yosemite National Park, Hetch Hetchy is supplemented with surface water from two local watersheds. Rainfall and runoff from the 35,000-acre Alameda Watershed in Alameda and Santa Clara counties are collected in the Calaveras and San Antonio reservoirs and delivered to the Sunol Valley Water Treatment Plant (SVWTP). Rainfall and runoff from the 23,000-acre Peninsula Watershed in San Mateo County are stored in the Crystal Springs, San Andreas, and Pilarcitos reservoirs, and delivered to the Harry Tracy Water Treatment Plant.

In addition to these local sources, the SFPUC received approval to use the surface water collected in Lake Eleanor, Lake Cherry, and the associated creeks ... all conveyed via the Lower Cherry Aqueduct, Early Intake Reservoir, and Tuolumne River (collectively known as Upcountry Non Hetch Hetchy Sources, or UNHHS) as additional drinking water sources; this water, if used, will be treated at the SVWTP prior to service to and any distribution. The Water at the two local treatment plants is subject to filtration, disinfection, fluoridation, and pH adjustment for corrosion control optimization.

How You Can Become Involved

Daly City welcomes your comments and suggestions on how to improve your municipal water system and better preserve our resources. Daly City holds City Council meetings beginning at 7:00 p.m. on the second and fourth Mondays of each month. These meetings are open to the public and are located on the second floor of City Hall, 333-90th Street in the Council Chambers. Important customer information is also available on Daly City's website: www.dalycity.org.

City of Daly City - Water Quality Data for 2021(1) MCL/TT PHG or Range or Average Typical Sources in Drinking Water (MCLG) Level Found or [Max] Unfiltered Hetch Hetchy Water NTU 5 N/A 0.2 - 0.4 ⁽²⁾ [3.3] Soil runoff Filtered Water from Sunol Valley Wate in 95% of samples Treatment Plant (SVWTF N/A 99.8% - 100% Soil runoff Soil runoff Filtered Water from Harry Tracy Water Min 95% of samples Treatment Plant (HTWTP) 100% Soil runoff DISINFECTION BYPRODUCTS AND PRECURSOR Total Trihalomethanes Byproduct of drinking water disinfection Haloacetic Acids N/A 17.7 - 35.0 [35.0] (4) Byproduct of drinking water disinfection ND-1.9 Byproduct of drinking water disinfection Total Organic Carbon (6) 1.2-2.2 Various natural and man-made sources NoP ≤ 5.0% of Total Coliform⁽⁷⁾ Naturally present in the environment monthly samples Fecal coliform and E. Coli (8) 0 positive sample Human or animal fecal waste Giardia lamblia Naturally present in the environment

CONSTITUENTS WITH SECONDARY STANDARDS	Unit	SMCL	PHG	Range	Average	Typical Sources in Drinking Water
Chloride	ppm	500	N/A	<3 - 1 1	6.7	Runoff / leaching from natural deposits Substances that form ions when in water
Specific Conductance	µS/cm	1600	N/A	34 - 2 1 7	135	
Sulfate	ppm	500	N/A	1.1 - 29	13	Runoff / leaching from natural deposits Runoff / leaching from natural deposits Soil runoff
Total Dissolved Solids	ppm	1000	N/A	<20 - 96	52	
Turbidity	NTU	5	N/A	ND - 0.2	ND	

MRDLG = 4 2.54 - 2.95

I ND - 0.8 0.4 (10) Erosion of natural deposits; water additive to promote strong teeth

Drinking water disinfectant added for treatment

2.95(5)

LEAD AND COPPER	Unit	AL	PHG	Range	90th Percentile	Typical Sources in Drinking Water
Copper	ppb	1300	300	<50 - 170 ⁽¹¹⁾	<50	Internal corrosion of household water plumbing systems
Lead	ppb	15	0.2	<5 -5 ⁽¹²⁾	<5	Internal corrosion of household water plumbing systems

OTHER WATER QUALITY PARAMETERS:	Unit	ORL	Range	Average
Alkalinity (as CaCO ₃)	ppm	N/A	4.5 - 79	37
Boron	ppb	1000 (NL)	ND - 123	ND
Calcium (as Ca)	ppm	N/A	3 - 17	12
Chlorate (13)	ppb	800 (NL)	28 - 420	162
Hardness (as CaCO ₃)	ppm	N/A	7.7-60	34
Magnesium	ppm	N/A	<0.2 - 5.5	2.9
pH	-	N/A	8.6 - 9.7	9.2
Phosphate (ortho)	ppm	N/A	<0.3 - 0.3	< 0.3
Potassium	ppm	N/A	0.4 - 1.1	0.7
Silica	ppm	N/A	3 - 5.9	4.8
Sodium	ppm	N/A	3.1 - 17	12
Strontium	ppb	N/A	14 - 181	83

MRDL = 4.0

KEY:		
≤</th <th>=</th> <th>less than / less than or equal to</th>	=	less than / less than or equal to
AL	=	Action Level
Max	=	Maximum
Min	=	Minimum
N/A	=	Not Available
ND	=	Non-detect
NL	=	Notification Level
NoP	=	Number of Coliform-Positive Sample
NTU	=	Nephelometric Turbidity Unit
ORL	=	Other Regulatory Level
pCi/L	=	picocirie per liter
ppb	=	part per billion
ppm	=	part per million
μS/cm	=	microSiemens/centimeter

FOOTNOTES:

- (1) All results met State and Federal drinking water health standards.
- These are monthly average turbidity values measured every 4 hours dail
- (3) This is a TT requirements for filtration systems.
- (4) This is the highest locational running annual average value.
- (5) This is the highest running average value.

Fluoride (source water) (

Chloramine (as chlorine)

- (6) Total organic carbon is a precursor for disinfection byproduct formation. The TT requirement applies to the filtered water from the SVWTP only. 7) Systems collecting < coliform samples should report the highest number (not the percentage) of total coliform positive samples collected in any one month. This MCL was no longer in effect on July 1.2021.
- (8) The MCL was changed to E. coli based starting on July 1, 2021 when the State Revised Coliform rule became effective.
- (9) The SWRCB recommended an optimal fluoride level of 0.7 be maintained in the treated water. In 2021, the range and average of the fluoride levels were 0.6 ppm 0.9 ppm and 0.7 ppm, respectively.
- (10) Natural fluoride in the Hetch Hetch y source was ND. Elevated fluoride levels in the SWVTP and HTWTP raw water were attributed to the transfer of fluoridated Hetch Hetch water into the local reservoir
- (11) The most recent Lead and Copper Rule monitoring was in 2019.00 of 66 site samples collected at consumer taps had copper concentrations above the AL. (12) The most recent Lead and Copper Rule monitoring was in 2019.00 of 66 site samples collected at consumer taps had lead concentrations above the AL
- (13) The detected chlorate in the treated water is a degradation product of sodium hypochlorite used by the SFRWS for water disinfection

Water Quality Data

he table to the left lists drinking water contaminants detected in 2021. Contaminants below federally established detection limits, such as arsenic, perchlorate, MTBE, and others, are not listed. The table contains the name of each contaminant, the applicable drinking water standards



or regulatory action levels, the ideal goals for public health, the amount detected, the typical contaminant sources, and footnotes explaining the findings. The State allows the San Francisco Public Utilities Commission (SFPUC) to monitor

for some contaminants less than once per year because their concentrations do not change. For certain other contaminants that were

absent in the water, based on many years of monitoring, the SFPUC received a monitoring waiver from the State.

Results for total Chromium at Daly City Wells are always below the SWRCB MCL of 50 ppb. While Nitrate levels in the Daly City system are maintained at safe levels, it is worth noting that Nitrate in drinking water at levels above 45 parts per million is a health risk for infants less than six months of age. Such nitrate levels in drinking water can interfere with the capacity of the infant's blood to carry oxygen, resulting in serious illness. Symptoms



include shortness of breath and blueness of the skin. Nitrate levels above 45 parts per million may also affect the ability of the blood to carry oxygen for other individuals, such as pregnant women and those with certain specific enzyme deficiencies. If you are caring for an infant or are pregnant, you should seek advice from your health care provider.

To ensure a safe drinking water supply, the fourth Unregulated Contaminant Monitoring Rule (UCMR 4) was published in the Federal Register on December 20, 2016. UCMR 4 required monitoring for 30 chemical contaminants between 2018 and 2020 using analytical methods developed by EPA and consensus organizations. This monitoring provides a basis for future actions to protect public health.

Unregulated contaminant monitoring helps USEPA and the State Water Resources Control Board to determine where certain contaminants occur and whether those contaminants



need to be regulated. Daly City was required to monitor the 30 chemical contaminants and completed all the required monitoring for UCMR4. The 30 chemical contaminants included 0 cyanotoxins, 2 metals, 8

Contaminants that may be present in source water include:

- Microbial contaminants, such as viruses and bacteria that may come from sewage treatment plants, septic systems, agricultural livestock operations, and wildlife;
- Inorganic contaminants, such as salts and metals that can be naturally occurring or result from urban storm water runoff, industrial or domestic wastewater discharges, oil and gas production, mining, or farming;
- **Pesticides and herbicides** that may come from a variety of sources such as agriculture, urban storm water runoff, and residential uses;
- Organic chemical contaminants, including synthetic and volatile organic chemicals, which are by-products of industrial processes and petroleum production, and can also come from gas stations, urban storm water runoff, agricultural application, and septic systems; and
- Radioactive contaminants, which can be naturally occurring or be the result of oil and gas production and mining activities.

Unregulated Contaminant Monitoring Rule (UCMR3)* **Completed Sample Results (2014)** Unit MCL¹ PHG or Range Average Typical Sources in (MCLG) DETECTED Chlorate 50-230 113.17

Degradation of disinfectant Erosion of natural deposits; industrial discharges Erosion of natural <0.03-14 2.31 Chromium-6 deposits: industrial discharges Erosion of natural 13-240 88.42 and pipe deposits Erosion of natural n/a <0.2-6.5 1.26 and pipe deposits

* Unregulated Contaminant Monitoring Rule (UCMR4) completed sample results will be updated when completed sample results are available. I. For definitions of these water quality terms, please see the contaminants listing above

- 2. This MCL was established by CDPH. USEPA has a MCL of 100 ppb.
- 3. CDPH has proposed a MCL of 10 ppb for chromium-6.

pesticides, I pesticide manufacturing byproduct, 3 brominated Haloacetic acid groups, 3 Alcohols, 3 semi volatile chemicals, TOC (indicator), and bromide (Indicator).

A list of the 30 contaminants is available at USEPA's website: https://www.epa.gov/dwucmr/fourthunregulated-contaminant-monitoring-rule and at: http:// www.swrcb.ca.gov.

Reducing Lead from Plumbing Fixtures

Lead in drinking water, which has received national attention in Flint, Michigan, is primarily from materials and components associated with service lines and home plumbing. There are no known lead service lines in the Daly City water distribution system. In 2019 the City of Daly City participated in a triennial Lead and Copper Monitoring effort. The Department of Water and Wastewater Resources uses a predetermined list of residences approved by the State Division of Drinking Water, in which participating residences meet the criteria of being built after 1982. Sixty six samples were taken with 0 results reported above the action level. The overall result for Daly City's 2019 Lead and Copper Monitoring event concluded that Daly City's overall 90th percentile result was safely below the action level recommend by the EPA. In 2022 the City of Daly City will again be participating in the triennial Lead and Copper Monitoring effort.

The city is responsible for providing high-quality drinking water (please see water quality footnotes II and I2 in the adjacent Water Quality Data



table) but cannot control the variety of materials used in plumbing components. If present, elevated levels of lead can cause serious health problems, especially for pregnant women and young children. Infants and young children are typically more vulnerable to lead in drinking water than the general population. If you are concerned about lead levels in your water, you may wish to test your water with a home test kit. You can further minimize the potential for lead exposure in water that's been sitting for several hours, by flushing your tap for 30 seconds to two minutes before using water for drinking or cooking. Additional information on lead in drinking water, testing methods, and steps you can take to minimize exposure is available from the Safe Drinking Water Hotline at 800-426-4791, or at www.epa.gov/safewater/lead.

Additional water quality data may be obtained by calling the Daly City Department of Water and Wastewater Resources at (650) 991 - 8200.